Integrated Pest Management: Managing People to Manage Pests

North Central IPM Center Health Department
University of Illinois City of Kansas City, MO



Why are pests a problem?

- O Pests contaminate the food we eat and the spaces we use to prepare food
- O Cockroaches spread 33 kinds of bacteria including *E. coli* and Salmonella

IPM is a sustainable approach to managing pests by combining biological, cultural, physical and chemical tools in a way that minimizes economic, health, and environmental risks.

Integrated pest management is a process, not a miracle.

By implementing IPM in a team environment, you can manage pests by managing people.

Why use IPM?

- O It work
 - The Boston Housing Authority noted a 75% reduction in past calls after starting an IPM program.
- O It is sustainable
 - Pests can develop pesticide resistance, become bait shy or even change behaviors if only one management method is used
- $\ensuremath{\,\circ\,}$ IPM promotes pest management options that reduce risk to you and the environment.
 - O If pesticides are used, the least risky alternative will be selected.

Traditional Pest Control vs. IPM

- Single Solution
- Non-target overflows (damage to environment)
 - Chemical Usage Exclusively
 - Genera

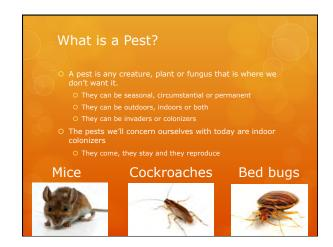
- Integrated
- O Managemen
- Specifically targeted to a pest with minimum
- O Non chemical 1s
- O Specific

Basic Elements of IPM

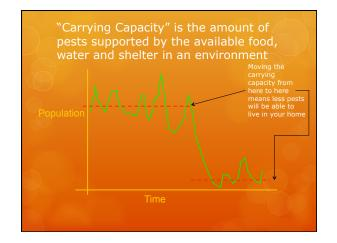
- OPest monitoring
- OIdentification of pests
- ORecordkeeping
- OUse established economic or aesthetic injury thresholds
- OManagement of pests, if needed

IPM Program Components O Pest prevention through exclusion and sanitation Pest monitoring by visual inspection, pest log reports, and monitoring stations (non-baited, baited or pheromone/kairomone sticky traps) Pest identification, understanding of pest life cycle and identification of conducive conditions Maintain pest monitoring records including date, location and pest counts Consider all management options with pesticides as the last resort Keep records of treatments and management approaches

IPM Program Evaluation Important to evaluate the effectiveness of the IPM Program May need to fine tune action thresholds or injury levels If regular or monthly pesticide applications are required, IPM program is not working May need to seek other solutions to the pest problems in order to reduce pesticide applications and maximize nontoxic or natural controls including sanitation and exclusion





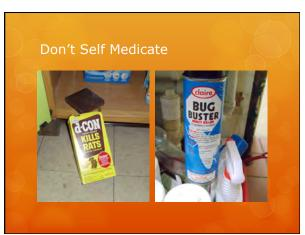










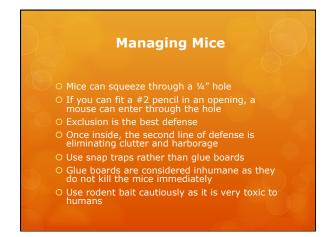




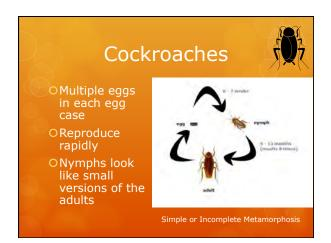



























- Monitor using glue trap near suspected infestation areas
- Seal and/or repair cracks and crevices
 - Consider putting a small amount of diatomaceous earth or boric acid powder in the crack prior to sealing
- In heavily infested areas, vacuum up the roaches using a HEPA –filtered vacuum

IPM for Cockroaches



- One spray that is acceptable is an Insect
 - ○One spray that is acceptable is an Insect Growth Regulator (IGR)
- O Cut down on clutter as much as possible
 - OThe fewer places to hide, the easier to treat
 - ODo not use corrugated boxes for storage and dispose of cardboard boxes including soda pop packaging









Bed Bug Don'ts

- ODon't bring home used furniture; especially off the street
- OIf visiting bed bug infested dwellings, don't put your personal belongings on areas that might have bed bugs
- OWhen disposing of infested furniture, only move it after it has been wrapped in plastic and then destroy it once it's outside
- ODon't spray or use "bug bombs", leave any treatments to the professionals

Contact Information

Susan T. Ratcliffe, Ph.D. ipm@illinois.edu 217-333-9656

Michael Swoyer, MSA mswoyerstoppests@gmail.com 816-797-0275

